

Illegal Passing and Stop Arm Enforcement

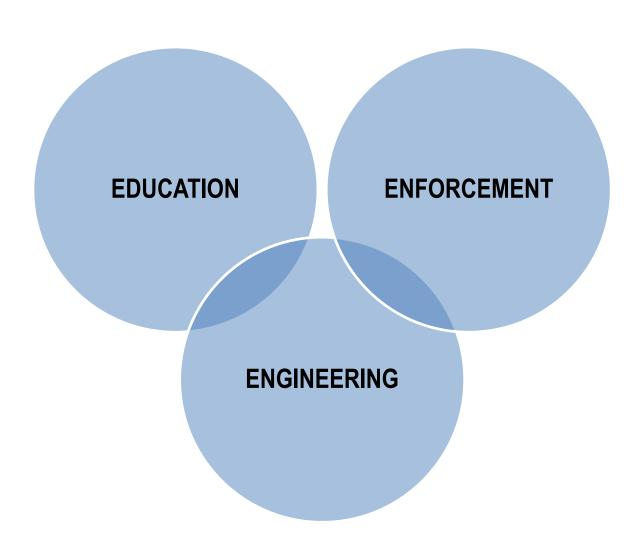
Derek Graham, North Carolina Mathew Palmer, NC State (ITRE) Pat Schofill, Georgia

What's the Problem?

- School buses are incredibly safe, but...
- About 10 students are killed each year by motorists illegally passing school buses
- The "Danger Zone" remains our #1 challenge in moving toward the goal of zero fatalities to our student passengers



3 E's of TRAFFIC SAFETY





Why do a Survey? - Education

- "Loading zone safety" has been a concern of student transporters nationally for over 40 years
- Florida was one of first states to survey illegal passing in 1995 and 2000; North Carolina did annual surveys
- NASDPTS identified need for national data on incidence of illegal passing
- NASDPTS coordinated first national survey in 2011
- One-day "snapshot" by bus drivers, mostly between March 1st and May 15th each year

- •Center for Urban Transportation Research Surveys, 1995 and 2000
- •One-day snapshots of illegal passing incidents reported by Florida public school bus operators
- •Findings uncannily consistent in both years
- •About 10,500 instances per day, reported by 3,500 bus operators
- •Equated to almost 2 Million in each 180-day school year

ILLEGAL PASSING OF STOPPED SCHOOL BUSES IN FLORIDA FINAL REPORT

Prepared for

SCHOOL TRANSPORTATION MANAGEMENT SECTION
Department of Education
State of Florida

Prepared by

CENTER FOR URBAN TRANSPORTATION RESEARCH
College of Engineering, University of South Florida
4202 East Fowler Avenue
Tampa, Florida 33620-5350
(813) 974-3120, SunCom 574-3120, FAX (613) 974-5168
Electronic Mall: baltics@cutr.eng.usf.edu
CUTR URL: http://www.cutr.eng.usf.edu/CUTR/cutrhome.html



February 1996



History of National Survey

- Loading Zone Policy Forum at 2010 NASDPTS Conference in Portland, Oregon
- Resulted in Resolution #5 adopted by the membership November 1, 2010
- Notification and forms sent to each State Director February, 2011
- Surveys were conducted between March 1 and May 15, 2011



2010 NASDPTS Resolution

WHEREAS the members of the National Association of State Directors of Pupil Transportation Services (NASDPTS) believe that any student fatality in the school transportation process is unacceptable, and

WHEREAS there continue to be student fatalities in the school bus loading zone resulting from motorists illegally passing school buses at passenger stops, and

WHEREAS several states have conducted counts of stop arm violations and the results have proved useful in showing the magnitude of the problem to law enforcement, state and federal agencies and the general public, therefore

BE IT RESOLVED that NASDPTS encourages each state to conduct an annual one-day count of stop arm violations with a target count date of one school day between March 1 and May 15, and

BE IT FURTHER RESOLVED that the NASDPTS Board of Directors will provide to each state recommended processes and will publish the results of the annual count by July 15 on the NASDPTS website and will make the data available to the National Highway Traffic Safety Administration and American School Bus Council to be used for "Back To School" and other motorist awareness.



Reporting

- States were given the opportunity to report by two methods
- •State report or local district report
- •Some inconsistencies in reporting first three years; e.g., some totaled incidents; some totaled vehicles passing; survey now counts only vehicles

SCHOOL BUS ILLEGAL PASSING DRIVER SURVEY DATE:

DRIVER SURVEY ... DATE:

DEAR SCHOOL BUS DRIVER: Our state is participating in a national survey of vehicles that illegally pass stopped school buses that are loading and unloading students. Please observe the vehicles that illegally pass your school bus while it is stopped with STOP ARM(s) extended and put an X in the appropriate blanks. Please report any vehicles observed illegally passing your stopped school bus. REMEMBER: Please take extreme caution when completing the form - YOUR MAIN RESPONSIBILITY IS TO THE SAFETY OF YOUR STUDENTS. Time

_		
	· ab-	
		No.
	9	

School/	District/	Emp	loyer:
School	District	F.mp	loyer:

permitting, please complete as much information as possible and submit to your supervisor by:

This form should be completed by each drives on the day of the illegal.

Bus #:

. This form should be completed by each driver on the day of the illegal passing count. Please turn in this form to your supervisor EVEN IF THERE ARE NO VIOLATIONS TO REPORT.

INSTRUCTIONS: FILL OUT ONE ROW FOR EACH VEHICLE THAT PASSES YOUR BUS.

Example: If three vehicles pass at the same bus stop, use three rows. If there were no pass-bys of your bus on the day of the survey, leave all rows blank

WHEN did the vehicle illegally pass your stopped school bus? (insert "X")	Vehicle Passed from WHAT DIRECTION?: (insert "X")	Vehicles Passed on WHICH SIDE of the Bus? (insert "X")		
AM	Front (Opposite Direction)	Left (driver side)		
Mid-day	Rear (Same Direction)	Right (door side)		
PM AM	Front (Opposite Direction)	Left (driver side)		
Mid-day PM	Rear (Same Direction)	Right (door side)		
AM	Front (Opposite Direction)	Left (driver side)		
Mid-day PM	Rear (Same Direction)	Right (door side)		
AM	Front (Opposite Direction)	Left (driver side)		
Mid-day PM	Rear (Same Direction)	Right (door side)		
AM	Front (Opposite Direction)	Left (driver side)		
Mid-day PM	Rear (Same Direction)	Right (door side)		
AM	Front (Opposite Direction)	Left (driver side)		
Mid-day PM	Rear (Same Direction)	Right (door side)		
AM	Front (Opposite Direction)	Left (driver side)		
Mid-day PM	Rear (Same Direction)	Right (door side)		
AM	Front (Opposite Direction)	Left (driver side)		
Mid-day	Rear (Same Direction)	Right (door side)		
PM AM	Front (Opposite Direction)	Left (driver side)		
Mid-day PM	Rear (Same Direction)	Right (door side)		

Please report only violations that meet the following criteria:

(I) BUS IS COMPLETELY STOPPED

(2) BUS RED LIGHTS ARE FLASHING AND STOP SIGN(S) EXTENDED
(3) VEHICLE(S) ILLEGALLY PASS BY THE RIGHT OR LEFT SIDE OF BUS DURING STOP

This data collection form should be completed by each bus driver on the day of the illegal passing count and should be turned in to a supervisor EVEN IF THERE ARE NO VIOLATIONS TO REPORT.

Why Data?

"If it's not written down, it didn't happen!"

- Getting the word out, via Press Conferences,
 Public Awareness activities (Education)
- Specifications and equipment improvements (Engineering)
- Targeting violators (Enforcement)
- Policy changes (EEE)
- Bottom line: Improve Student Safety!



Press Release Increased State Survey Participation Shows Illegal Passing Still Prevalent

July 21, 2016

Baltimore, Maryland- Today, the national association representing state directors of pupil transportation released the results of its 6th annual survey on illegal passing of school buses.

In a record 33 states throughout the country, plus the District of Columbia, almost 20 percent of the nation's school bus drivers participated in a one-day survey to report how many times motorists passed their stopped school buses illegally.

Over 96,000 school bus drivers reported that 74,421 vehicles passed their buses illegally on a single day.

Throughout a 180-day school year, these sample results point to more than 13 million violations by a segment of America's motoring public.

2016 Summary

- Number of states participating: 33
- Number of drivers: 96,540 (nearly 1/5 of the nation's estimated 485,000 school bus drivers)
- Number of vehicles passing illegally in one-day snapshot: 74,421
- Extrapolates to over 13.4 million passes of buses surveyed in 180-day school year.
- Nationwide that's over 67,000,000 annually!

2016 Survey on Illegal Passing of School Buses--Summary Results

	Illegal Passes Observed Pa				Passe	Passed From		Passed On		
Name of Person Reporting	State	Survey Date	Number of Participating Bus Drivers	AM	Mid-day	PM	Front	Rear	Left	Right
			843	120	0	99	142	77	219	
Dennis Watson	AK	05/11/2016			0					0 58
Chad Carpenter	AL AR	06/30/2016	9,504	649 266	0	856 440	1,211 564	294 142	1,447 677	29
Mike Simmons		04/26/2016	2,491			1 1 1 1				
Anna Borges	CA	04/12/2016 Various	4,228	12,240	1,690 29	12,449	11,887	14,492 181	26,379	0 14
Local Reporting Local Reporting	СТ	Various Various	841 35	273 26	5	209 28	337 40	26	448 48	1
					37					
Gretchen Brumley Ron Love	DC DE	04/06/2016	532 1,543	378	11	272	372 492	315 414	687	0 26
	FL	05/06/2016 Verious		436	167	459		4,086	880 9,127	329
Local Reporting T. Carlton Allen	GA	Various 04/20/2016	8,007 11,237	4,625 3,958	36	4,831 4,295	5,363 5,703	2,586	8,177	112
									_	
James Kauhi	IA IA	04/15/2016	85	0	7	1 02	1	0 51	1	7
Max Christensen Combined Local and	IA	05/13/2016	1,246	66	/	92	114	21	158	/
State Reporting	IL	05/12/2016	6,164	1,186	216	1,351	2,093	660	2,675	78
Michael LaRocco	IN	04/26/2016	8,272	1,302	117	1,535	2,374	580	2,911	43
Local Reporting	KS	Various	2,163	421	52	520	736	233	952	11
Leon Langley	MD	04/20/2016	5,428	2,007	250	2,077	2,987	1,346	4,201	133
Local Reporting	ME	Various	622	58	15	67	125	7	138	0
Local Reporting	MI	Various	1,177	235	35	272	361	161	511	8
Lt. Brian Reu	MN	04/20/2016	2,621	250	10	270	454	75	520	9
Derek Graham	NC	03/16/2016	13,035	1,346	38	1,810	2,226	980	3,015	177
Don Williams	ND	05/11/2016	132	37	4	33	51	23	70	4
Local Reporting	NE	Various	390	39	10	36	51	34	84	1
Adam Greenwood	NM	04/27/2016	1,267	220	13	242	381	94	464	11
Diana Hollander	NV	05/19/2016	875	1,130	64	1,321	1,563	952	2,495	20
Peter Manella	NY	05/18/2016	1,359	445	15	542	358	113	954	48
Robert Harmon	OH	05/16/2016	147	65	0	0	65	0	65	0
Richard Podmore	SC	04/06/2016	1,491	222	11	316	341	183	521	9
Rebecca Rocha	TX	04/27/2016	2,726	1,320	84	1,522	1,782	1.144	2,829	97
Local Reporting	UT	Various	28	2	2	2	6	0	6	0
Local Reporting	VA	Various	241	79	3	96	121	48	166	0
Patrick J McManamon	VT	05/23/2016	45	8	0	9	7	10	14	3
Allan J Jones	WA	05/05/2016	3,792	702	70	794	847	718	1,517	47
Sherry Sadler	WV	04/13/2016	2,422	142	2	232	349	27	372	4
David Koskelowski	WY	02/10/2016	1,551	40	12	45	NA	NA	NA	NA
Totals	33 States									
	plus DC		96,540	34,293	3,005	37,123	43,504	30,052	72,728	1,279
				46.1%	4.0%	49.9%	59.1%	40.9%	98.3%	1.7%
	•			74,421						

July 20, 2016

Multi-year Summary

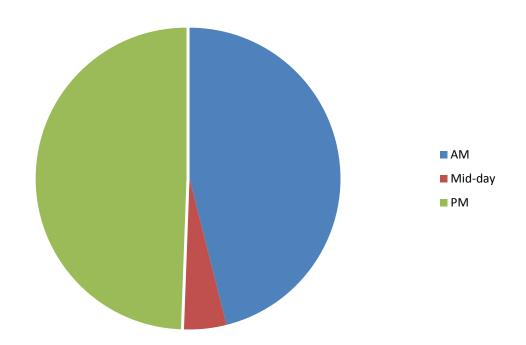
Survey Year	2011	2012	2013	2014	2015	2016
Number						
of States	28	26	29	2 9	26	33
Number of Drivers	111,914	99,930	108,436	97,265	102,371	96,540
Total Vehicles Passing Illegally	76,685	88,025	85,279	75,966	78,518	74,421
Vehicles Passing per Bus	0.69	0.88	0.79	0.78	0.77	0.77

Stop Arm Violations Time of Day When Illegal Passes Occurred 2016 National Illegal Passing Survey National Association of State Directors of Pupil Transportation Services

AM: 34,293 (46.1%)

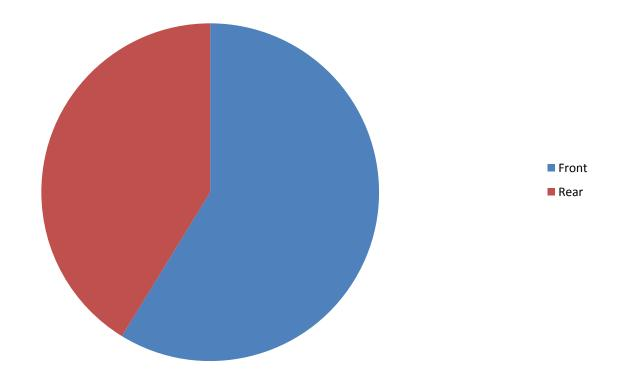
Mid-day: 3,005 (4%)

PM: 37,123 (49.9%)



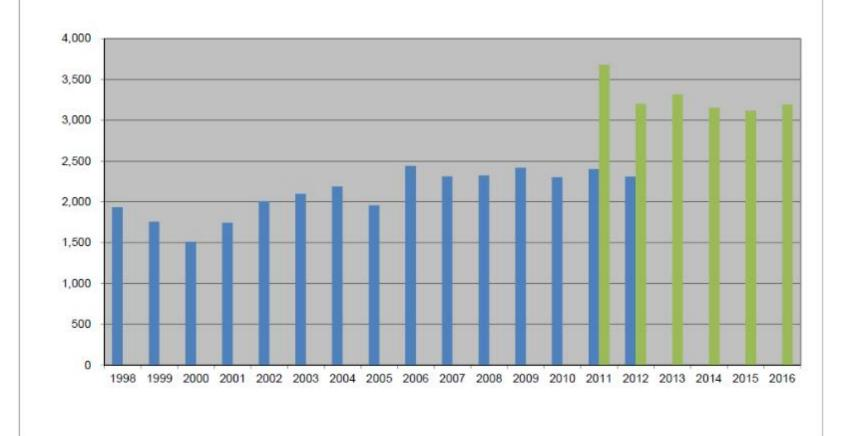
Stop Arm Violations Direction of Travel by Passing Vehicle 2016 National Illegal Passing Survey National Association of State Directors of Pupil Transportation Services

From the Front (opposite of bus): 43,504 (59.1%)
From the Rear (same direction as bus): 30,052 (40.9%)



ONE DAY School Bus Stoparm Violation Counts State of North Carolina

Results of Annual One-Day VEHICLES Reported by School Bus Drivers
*Prior to 2011 transition the number of INCIDENTS (in blue) were reported, regardless of the number of passing vehicles.



The most disturbing finding:

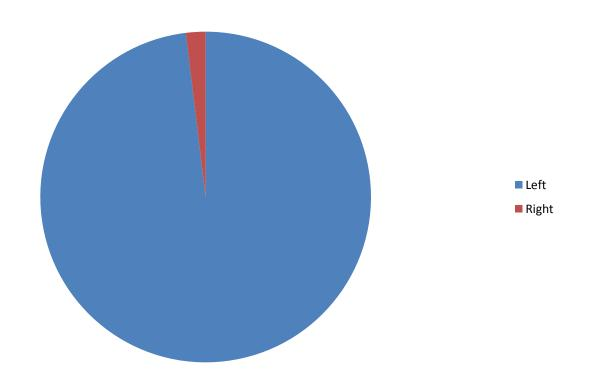
1,279 of the reported illegal passes (1.7%)
 were on the right side of the bus where
 students load and unload.



Stop Arm Violations Side of Bus Where Vehicles Passed 2016 National Illegal Passing Survey National Association of State Directors of Pupil Transportation Services

Left Side: 72.728 (98.3%)

Right Side: 1,279 (1.7%)



ENGINEERING

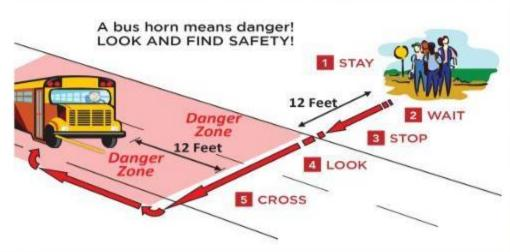
- STROBING LED LIGHTS
- STROBING STOP SIGN
- DRIVER HAND SIGNAL
- 3 POSITION SWITCH
- EXTENDED STOP SIGN

Crossing procedure - AM

Crossing the Street to Board the School Bus STUDENT AND PARENT INSTRUCTION

- STAY: on your side of the road, 12 feet away from traffic.
- WAIT: for the bus to stop and the stop arm to extend. The Driver will be holding his left palm up for you to wait for traffic to stop
- STOP: and look for traffic both ways, then check again.

 When it is OK the driver will give you a "thumbs up" and then point in the direction you will walk to cross the street
- LOOK: for moving traffic both ways as you walk directly across the road.
- 5 CROSS: 12 feet in front of the bus in full view of your driver. Be careful in the danger zone and board the bus without delay.









Crossing the Highway is DANGEROUS - Cars May Not Stop!

Your life depends on the following:

- You must LOOK BOTH WAYS for moving cars. If a car is moving, do not step into the road.
- PAY ATTENTION! Take ear buds out! Don't talk or text!
- If you hear the HORN, look and find safety!
- PARENTS, even if you are crossing with your child, please follow these same steps.

For more information go to www.ncbussafety.org/safety or contact NC Department of Public Instruction, Transportation Services 919-807-3570.

MORNING

Crossing procedure - PM

Crossing the Street when Exiting the School Bus STUDENT AND PARENT INSTRUCTION

is DANGEROUS -Cars May Not Stop!

Your life depends on the following:

- You must LOOK BOTH WAYS for moving cars. If a car is moving, do not step into the road.
- PAY ATTENTION! Take ear buds out! Don't talk or text!
- If you hear the HORN, look and find safety!
- PARENTS, even if you are crossing with your child, please follow these same steps.





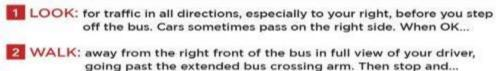


For more information go to www.ncbussafety.org/safety

or contact NC Department of Public Instruction.

Transportation Services 919-807-3570.

AFTERNOON



- WAIT: Your Bus Driver will be holding his right palm up for you to wait until all traffic is stopped.
- 4 STOP: When it is OK to cross, the Driver will give you a "thumbs up" and then point in the direction you will walk to cross the street
- LOOK: for moving traffic as you promptly cross and move 12 feet off the road.



Students should be taught to look both ways before they step off the bus

NC – Move to "3 POSITION SWITCH"

- Historically since the advent of amber lights in 1985 – the North Carolina passenger door switch has controlled the door, the crossing arm, the stop sign and the red lights.
- At the same instant, we have been indicating to students that it is time to board AND indicating to motorists that it is time to stop

NC – Move to "3 POSITION SWITCH"

- Bus comes to a complete stop
 - Switch is off position 1
- Driver activates the red lights and stop sign
 - Position 2
- When Safe, driver activates the door and crossing arm
 - Position 3

Extended Stop Sign

- A group of friends near Winston-Salem observed the problem of passing motorists and student injuries and fatalities
- Conceived of equipment that could make a difference
- Made it happen
- www.crossingguard.com



Extended Stop Sign





ENFORCEMENT

"Increasing enforcement of your illegal passing law is a critical goal. How vigorously you can pursue this goal will depend on the law enforcement commitment and resources in your community. Studies have shown that, without the threat of enforcement and without the public actually seeing or hearing about the law being enforced (this includes prosecution and conviction), your program will have little, if any, impact." NHTSA

STOP ARM CAMERAS

- Automated enforcement license tags
- Support for law enforcement to prosecute the illegally passing motorist
- Public Awareness

Wyoming

 House Bill 005, which went into effect on March 7th, 2014, requires every school bus in the state to have cameras on both sides of the stop arm (the stop sign that extends into the street when students are boarding or exiting the bus). In the event that a car passes a bus while the stop arm is out, camera footage will be able to show a license plate number and the make, model and color of the vehicle.



06-09-2015 Tue 07:05:15

76 ° 46'33.2" W 35 ° 48'41.7" N

Speed: 0.86 MPH


SVs: 12/0.8

IPCamera 01


Stop Arm Cameras in NC


- Appropriation 2013-2014 and years forward
 - 2 systems per LEA per year
 - Some LEAs applied for more cameras
- Over 2000 buses with stop arm cameras in place across the state (13,000 buses)











ITRE Study

- Conducted a survey of all LEAs in the fall, 2014
- NOTE: In North Carolina the offending motorist must be able to be identified by the school bus driver, law enforcement officer, etc

Procedure to Provide Video/Photos to Local Law Enforcement

- Forty-six of 84 respondents described a procedure used to provide video and photos from camera systems to local law enforcement personnel.
 - -email (12 responses)
 - -flash drive/DVD (9 responses)
 - Several LEAs make direct contact with local law enforcement

Descriptions of Procedures (examples_


- "I call and tell them I have it if they need or want it for court"
- Download it, review it, then forms and copy of camera download hand delivered to authorities


"Describe interactions with law enforcement"

- 79 responses to this question
- 27 simply rated their interactions as "highly positive," "very positive," or "positive."
- One "neutral" and one "negative" response were also submitted.
- Seven LEAs indicated that they had no interactions with law enforcement personnel in this area

Contact in the local District Attorney's Office

- LEAs were asked to provide information on their primary contact in the local District Attorney's Office including:
 - -31 LEAs provided a contact name
 - -7 LEAs responded "unknown"
 - -5 LEAs responded "none"
 - -5 LEAs responded "N/A"
 - -30 LEAs did not respond





Civil Fines

 NC Legislation proposes issuing fines to the owner of a passing vehicle based on the license tag

This option is already approved in locations across the country

- PICTURES OF LICENSE PLATES TAKEN FROM STOP ARM CAMERAS
- DISCUSSION OF HOW AUTOMATED ENFORCEMENT WORKS
- CBS NEWS:

https://www.youtube.com/watch?v=nptKsH0sYgM



Illegal Passing and Stop Arm Enforcement

Derek Graham, North Carolina Mathew Palmer, NC State (ITRE) Pat Schofill, Georgia

Southeast States Pupil Transportation Conference

Stop Arm Enforcement

Updates from North Carolina: SB 55 / Automated Stop Arm Enforcement

SCHOOL PLANNING AND TRANSPORTATION GROUP INSTITUTE FOR TRANSPORTATION RESEARCH AND EDUCATION CENTENNIAL CAMPUS @ NORTH CAROLINA STATE UNIVERSITY JULY 26, 2017



Purpose

Key objectives for today

1. Recap NC Senate Bill 55

"School Bus Cameras and Civil Penalties Bill"

2. School Transportation Implications

What does the new legislation mean?

- Installation and Operation
- Use of Photos and Videos
- Additional Considerations

Senate Bill 55: Signed July 25, 2017

Since 1999, 14 students killed getting on or off of a school bus, including high school student in Onslow County (2017).

NC Governor Roy Cooper signed SB 55 (School Bus Cameras & Civil Penalties Bill) into law on Tuesday, July 25 2017.



Overview: SB 55 Legislative Amendments

Component One

Establish County Ordinance and Plan for Partnership between the County, LEAs and Law Enforcement. (§153A-246)

Component Two

Rules for Installation and Operation of Automated School Bus Safety Camera Technology. (§115C-242.1)

Component 1: Create Ordinance and Plan

- 1.1 Establish the Authorization for Civil Penalties
- 1.2 Stop Arm Violation Definition and Penalty Scale
- 1.3 Violation Data Needed for Citations
- 1.4 Elements of the Ordinance Process
- 1.5 Planning Support for LEAs

1-1 / Civil Penalty Authorization

County Ordinance

A county may adopt an ordinance for the civil enforcement of G.S. 20-217 by means of an automated school bus safety camera installed and operated on any school bus located within that county.

Civil Penalty, Not Infraction

Notwithstanding the provisions of G.S. 14-4, in the event that a county adopts an ordinance pursuant to this section, a violation of the ordinance shall not be an infraction.

Not Relevant for Injury or Death Shall not apply to any violation of G.S. 20-217 that results in injury or death.

Summary 1-1: Civil Penalty Authorization

- 1 Create County Ordinance to Authorize Penalties
- Think through County support for ordinance
- 2 Civil Penalty Only, Not Relevant for Infraction. Also, not Relevant for Injury or Death
- Be aware if law enforcement is processing the incident as a criminal matter, injury, or loss of life

1-2 / Stop Arm Violation: Definition and Penalty

Non-Criminal (Civil Penalty)

Violations of the ordinance shall be deemed a noncriminal violation for which a civil penalty shall be assessed and for which no points and no insurance points shall be assigned to the registered owner or driver of the vehicle.

Penalty

The amount of such penalty shall be:

- \$400.00 for the first offense
- \$750.00 for the second violation
- \$1,000 for each subsequent violation of the ordinance

Summary 1-2: Definition and Penalty

1 Non-Criminal Infraction; It's a Civil Penalty

Civil matter and will not result in points for the state of NC license or insurance. Fines levied against registered owners of vehicles.

2 Amount of Penalty

The amount of such penalty escalates over each infraction.

1-3 / Stop Arm Violation: Citation Requirements

Violation Data Requirements

The date and time of the violation, the location of the violation, the amount of the civil monetary penalty imposed, and the date by which the civil monetary penalty shall be paid or contested.

Violation Image

An image taken from the recorded image showing the vehicle involved in the violation.

Law Enforcement Affirmation of Violation

Statement by a law enforcement officer employed by a law enforcement agency stating that, based upon inspection of the recorded images, the owner's motor vehicle was operated in violation of the ordinance.

Summary 1-3: Citation Requirements

1 Violation Data Requirements and Imagery

Pay careful attention to the data elements that are needed (i.e. pictures/video, time, place, processing dates)

2 Law Enforcement Affirmation of Violation

Will need to partner with local law enforcement to obtain stop arm violation statements

1-4 / Elements of Stop arm Violation Process

60 Day Notice

The notice of the violation shall be given in the form of a citation and shall be received by the registered owner of the vehicle no more than 60 days after the date of the violation.

Citation Contestation

A person wishing to contest a citation shall, within 30 days after receiving the citation, deliver a written request for a hearing accompanied by an affidavit stating the basis for contesting the citation.

1-4 / Elements of Stop Arm Violation Process

(§20-217 - SECTION 5)

Archival of Violation Incident Video

A county that adopts an ordinance as provided in G.S. 153A-246, as enacted by this act, shall maintain records of all violations of that ordinance for which a civil penalty is assessed.

Upon request, the county shall provide at least five years of those records to the North Carolina Child Fatality Task Force and the North Carolina General Assembly.

Summary 1-4: The Stop Arm Violation Process

1 60 Day Notice and Citation Contestations

Overall, districts have 60 days from an incident to file a civil penalty. Then, violators have 30 days to pay or contest penalty.

2 Archival of Violation Incident Video

Will need to establish system for identifying and storing incident videos that are processed for violation penalties. Time limit on this archive is five years.

1-5 / Planning Support for LEAs

(§20-217 - SECTION 6)

Resources from State BOE and DPI

Within 90 days of the enactment of this act, the State Board of Education shall develop a model request for proposals (RFP) and a model contract that may be used by the local boards of education in letting contracts.

The State Board of Education and the Department of Public Instruction shall provide technical assistance to a local board of education on this process upon a request by the local board.

1-5 / Planning Support for LEAs

Interlocal Agreements

Any local board of education, board of county commissioners, and law enforcement agency may enter into an interlocal agreement.

Any agreement entered into pursuant to this subsection may include provisions on cost-sharing and reimbursement to which the local board of education, board of county commissioners, or law enforcement agency freely and voluntarily agree for the purposes of effectuating this section and G.S. 153A-246.

Summary 1-5: Planning Support for LEAs

1 Contract Resources from State BOE and DPI

NC BOE and DPI have three months to develop a Model RFP and Contract for working with third parties, such as video technology firms.

2 Technical Assistance from State BOE and DPI

More information forthcoming.

3 Interlocal Agreements with County, LEA, Law

Opportunity to Establish Cost and Reimbursement Structure.

Component 2: Install Stop Arm Cameras

- 2-1 Establishing Authorization to Install
- 2-2 Stop Arm Camera Partnership Opportunities
- 2-3 Warning Sign Requirement
- 2-4 Share Evidence in Criminal Proceeding

2-1 / Authorization

Establishing Authorization to Install

Automated school bus safety cameras may be installed and operated on any school bus operated by a local board of education within a county that has adopted an ordinance under G.S. 153A-246.

2-2 / Stop Arm Camera: Partnership Options

Districts have three distinct partnership options regarding the installation and operation of the stop arm violation camera system.

Installation and Operation Options

- 1. School District Installs and Operates
- 2. School District Contracts with Private Vendor
 - Max Contract Length is 3 Years
- 3. Statewide BOE Contracts with Private Vendor
 - Upon request by 1+ Local BOE

2-3 / Warning Sign Requirement

An automated school bus safety camera installed on a school bus must be **identified by appropriate warning signs** conspicuously posted on the school bus.

All warning signs shall be consistent with a statewide standard adopted by the State Board of Education in conjunction with local boards of education that install and operate automated school bus safety cameras on their school buses.

2-4 / Share Evidence in Criminal Proceeding

Any photographs or videos recorded by an automated school bus safety camera that capture a violation of G.S. 20-217 **shall be provided to the investigating law enforcement agency** for use as evidence in any proceeding alleging a violation of G.S. 20-217.

Review: Legislative Amendments

Component One

Establish County Ordinance and Plan for Partnership between the County, LEAs and Law Enforcement. (§153A-246)

Component Two

Rules for Installation and Operation of Automated School Bus Safety Camera Technology. (§115C-242.1)

Re-Written: §20-217

Questions

Contact

Mathew Palmer
Research Scholar / NCSU ITRE
mathew.palmer@ncsu.edu

School Bus Stop Arm Enforcement

Pat Schofill State Director, Georgia



Stop Arm

Enforcement Program
Georgia has long had a law regarding School Bushing

Georgia has long had a law regarding School Bus step Arms And driver's duties have remained unchanged for decades- STOP MEANS STOP! However, Enforcement efforts were limited to "catch as you can", bus drivers reported violations, but officers were limited in enforcement actions.

December 2009- As Kindergartner Carla Carla driver passed her school bus and toward her mother.

2010-Began Working with Seration Sor of Ed to push lawn allers for legisla

July 2011- Law was changed to for Stop Arm Violation TRATION

November 2012- Beg Top PARM



National School Bus Loading And Unloading Survey



2009-2010 = 5 GA Bus Stop Fatalities 2010-2011 = 2 GA Bus Stop Fatalities 2011-2012 = 2 GA Bus Stop Fatalities 2012-2013 = 2 GA Bus Stop Fatalities

Georgia Led the Nation for 3 Consecutive Years

1995 – 2013 Bus Stop Fatalities

Struck by Motorists – 13

	AM		
Description	or PM	Total	Where
Possible willful	2- AM		From front x 4
pass	3- PM	5	From rear x 1
Lost control	1- AM		
of vehicle	1- PM	2	Right side of bus x 2
Boarding @			Front of bus x 2
Unscheduled stop	6- AM	6	Other x 4

Annual Driver Survey

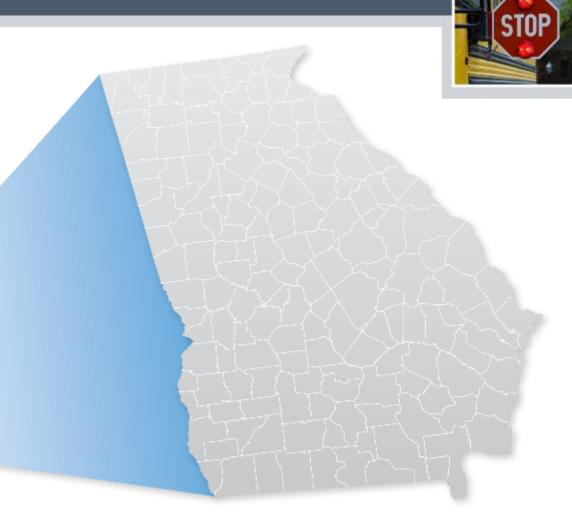
Georgia...

leads the nation in school bus fatalities



1-Day Snapshot

12,136 Participating School Buses
6,807 Illegal Passing Vehicles



So, What do you do if you get one of these in the mail? You've got options:

- 1. Go on line to watch the violation
- 2. Pay on line
- 3. Pay using the stub at the bottom
- 4. Request a hearing date
- 5. Transfer the liability


(if a friend was driving our

vehicle

and/or you sold it without

keeping

your tag)





Georgia Law: Senate Bill 57 Illegal Passing of School Bus Arm



- Non-criminal traffic infraction civil penalty
 - \$300 -1st offense
 - \$750 2nd offense
 - \$1,000 3^{rd} offense; within a 5-year period
 - No points; not reported to insurance
 - Revenue shared with school systems
- Reviewed by law enforcement officer
 - Sworn statement required
- Citations
 - Issued to the owner of the vehicle
 - Issued within 10 days of violation
 - Date and time of violation recorded



IT'S THE LAW



Lesson Learned along the way:

Get with COURT adm They need tin Educate Judges abou Stay in front of the Pu Brochures, Bo

We screen about 100 those



Program Basics






Objective:

- Change dangerous driver behavior
- Increase student safety
- No driver interaction
- Violator-funded: No cost to District
- Complete solution: violation to paid citation

External Cameras





Violation Detection Camera



Detects vehicles illegally passing the stop arm.

License Plate Camera



Captures license plate of violating vehicle.

Stop Arm Violation Overview Video Camera



Records vehicle illegally passing the stop arm.

End-to-End Solution































AngelTrax's IntelliGuard™ camera system automatically detects if a vehicle passes a school bus when the bus arm is extended.

Video cameras installed at key locations on the exterior of the school bus capture video showing the violating vehicle.

Violation images extracted from the video include not only the violating vehicle as it passes the school bus, but also the vehicle's license plate and the school bus' extended stop arm. The video of the violating vehicle is also retained as further evidence of the violation.

AngelTrax's IntelliGuard™ camera system locally downloads violations on a DVR for safe storage.

The system uploads violation data, video and images wirelessly to American Traffic Solutions' robust back office processing system via a secure VPN network or ATSNET, ATS' private, secure nationwide cellular network.

American Traffic Solutions' Axsis™ Violation Processing System (VPS) is a secure, web-enabled violation processing solution utilized by more than 300 municipalities throughout North America.

State-of-the-art enforcement detection united with ATS' streamlined processing system eliminates the need to review hours of video searching for a violation.

Law Enforcement personnel are able to review and approve or reject a violation in an average time of 30 seconds per violation.

If the violation is approved by Law Enforcement, ATS issues and mails a citation to the owner of the vehicle.

American Traffic Solutions utilizes its strategic NLETS partnership, in addition to DMV access across the country to determine the violator's information.

American Traffic Solutions accepts lockbox, web, and automated phone payments. ATS distributes funds according to state law.

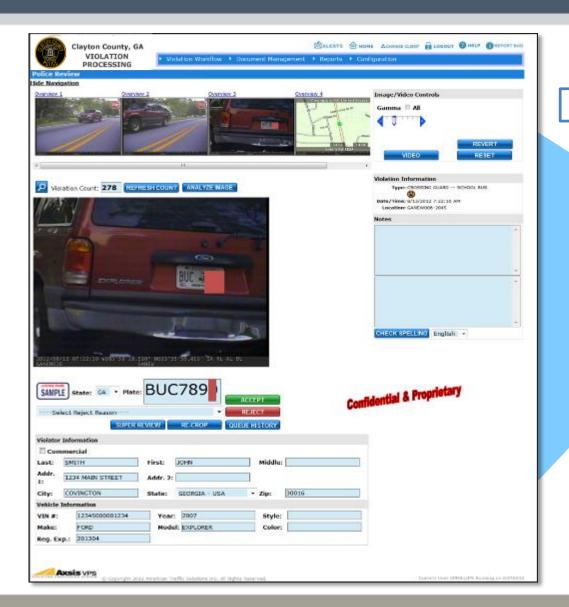
Violationinfo.com, ATS' informative and easy-to-use website provides users with answers to their questions and the ability to view violation evidence, resulting in high payment rates.

American Traffic Solutions provides easily downloadable evidence packages to Law Enforcement for submission to courts.

Expert witness training is also available.

Image Review





Law Enforcement Review Screen



Requires less than 30 seconds to review a violation event

Sample Notice



Cobb County Police Department School Bus Arm Enforcement Program 140 North Marietta Pkwy Mariette, GA 30060 1 – 866 – 790 – 4111

Pay with your Visa or Mastercard at sew. Violation Info com

This infraction will not be a part of your driving record and will be processed as a parking infraction.

JOHN SMITH 1234 MAIN STREET COVINGTON, GA 12345

NERACTION **Elegal Passing of Stopped School Bus** MOLATION DATE VIOLATION TIME FINE AMOUNT 83/25/2012 VEHICLE PLATE # HYUNDAL STYLE COLOR LOCATION 3113.67N 8733.2W REDISTERED OWNER JOHN SMITH STREET ADDRESS 1234 MAIN STREET COVINGTON I certify as true and correct under parally of parally under the lews of the State of Bourgai that, based upon my crosses of photographs made by an advanted braffic carriers. I have probable cause to believe, and its believe, that on the state and at the time and location addicated above, the operator of the vehicle described above over in statebor of 465–413. The images show the vehicle and its license plate, portray a fair and accurate representation of the location listed above and show that the vehicle operator was illegally passing a stopped school bus. The registered owner of the vehicle is named above. Sgt. Karl May. Cobb County Patrol 04/08/2012

TO VIEW YOUR MAKES AND VIDEO LOS ON TO WAN ADJUSTICAMED COM. YOU WILL NEED YOUR NOTICE # AND PRIVA PRIVILED ATTOP OF THIS PAGE.

NOTICE OF INFRACTION

NOTICE#: 021050001234 PIN#: 0123

Amount Due: \$250.00 Due Date: 04/13/2012









Pay with your Visa or Mastercard at www.ViolationInto.com or mail your check or money order with this coupon to the address below

You must respond no later than midnight of the DUE DATE by one of the following methods.

- 1. PAY THE \$300.00 PENALTY (see back for payment options); OR
- REQUEST A MITIGATION HEARING TO EXPLAIN THE CIR-CUNSTANCES (see back for explanation of hearing); OR
- REQUEST A HEARING TO CONTEST THE INFRACTION (see back for explanation of hearing); Off.
- SUBMIT A DECLARATION OF NON-RESPONSIBILITY (see back)

This notice represents a determination that a school bus arm violation has been committed. This determination will be final unless you request a midgation or contested nearing or submit a declaration of non-responsibility within 15 days.

> Cobb County Police Department School Bus Enforcement Program 140 North Marietta Pkwy Marietta, GA 30060

Idaddadalladaladaldddddaallaaddd

1st class mail

PIN

Payment instructions

www.ViolationInfo.com



Online Violation Review | Images & Video





LOGIN NOW

Información en Expañol | Privacy Policy

Welcome to ViolationInfo.com

Here you'll be able to pay a ticket, view how your traffic violation took place and find answers to some of the most frequently asked questions.

Learn how to use this website here...





Pay Ticket

Pay your ticket using an electronic check or by using your Mastercard, Visa, Discover debit or credit card. All you need is your notice/citation number and PIN that appear in the top right corner of your Notice of Violation.

All transactions in this website are protected by:





View Violation

Looking for digital images or video of the violation? Just click here and enter the notice/citation number and PIN that appear in the top right corner of your Notice of Violation.



Click here to find out more information on how you can dispute or challenge your Notice of Violation.



View FAQs

In an effort to provide you with more information, we've provided answers to some of the most frequently asked questions about road safety camera violations. To review Questions and Answers specific to the jurisdiction that issued your violation, please login with your notice/citation number and PIN.

Community Outreach



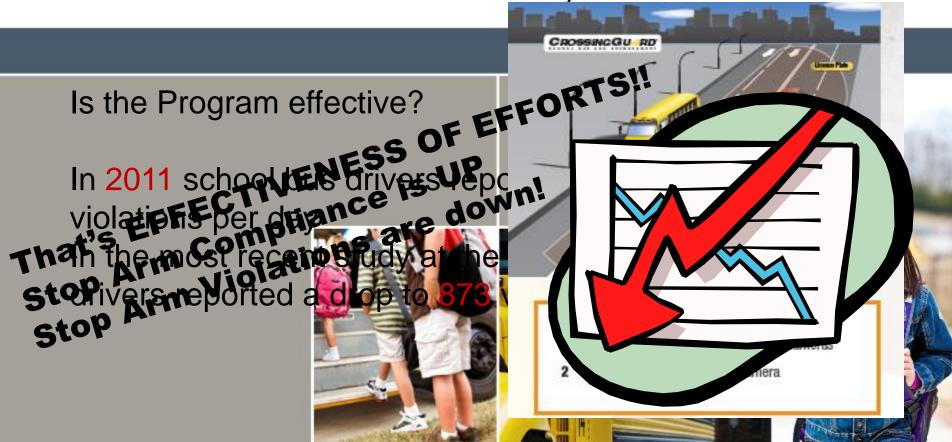
- Public awareness
 - Press releases
 - Public service announcements
 - Editorial board and radio interviews
 - Public opinion polling & monitoring
 - Video Segments
- Education
 - Why cameras are needed and used
 - Costs of not enforcing
 - Keeping children safe
 - Benefits received







How does the video enforcement system work?





What are you doing to prevent school bus related tragedies in your